


UNSHAKEABLE CRAFTSMANSHIP

Fun & Unforgettable

It's the perfect match for those seeking versatility for family outings and thrilling fishing trips. It's a center console boat with all the comfort and safety, trademarks of SeaWell.







WHY SEAWELL?

BUILT TO LAST

At Seawell, we take boat building to the next level with **double laser precision!**Our hulls are perfectly molded, **minimizing vibrations** and giving your boat an extended life.

Now, the only thing you need to worry about is planning epic fishing trips—
leave the boat worries to us!

MADE BY FISHERMEN

We are committed to addressing your every fishing requirement with precision and expertise.

Our dedication ensures that your maritime experiences are not just met but surpassed. Trust us to enhance your fishing journey.

EXCELLENCY & SAFETY

More than a Shipyard, we're a fishing family prioritizing your safety out there on the water.

Our commitment to continuous improvement means each boat we craft is better and safer. Join us, and you'll experience the difference firsthand.





SEAWELL 240CC

TECHNICAL SPECIFICATIONS

| Length 24' | Beam 8' 6" | Draft 1' 3" | Deadrise 17° | Head Headroom 5′7″ |
|----------------------|-------------------------------|--------------------------------|----------------------------------|---------------------------------|
| Capacity 3 | Fuel Tank 72 gal | Water Tank 16 gal | Dry Weight 2050 lbs | |

HULL CONSTRUCTION & COMPOSITION


Sandwich with Fiberglass and PVC Foam

- Fiberglass Chopped Strand Mat
- Fiberglass Double Bias
- Woven Fiberglass Cloth
- PVC Foam
- Superior Grade ISO NPG Gel Coats

SEAWELL 240CC

HEIGHT MEASUREMENTS

*These measurements may vary according to the boat's weight.





SeaWell 240CC

ENGINE PERFORMANCE

Mercury 175HP Pro XS

| RPM | KNOTS | GPH | GPM | AUTONOMY (MILE) | AUTONOMY (HOUR) | |
|------|-------|------|-----|-----------------|-----------------|---------|
| 2000 | 8,5 | 2,6 | 0,3 | 204 | 24,0 | |
| 2500 | 12,0 | 3,9 | 0,3 | 196 | 16,3 | |
| 3000 | 20,0 | 4,7 | 0,2 | 271 | 13,6 | CRUISER |
| 3200 | 22,0 | 5,4 | 0,2 | 256 | 11,7 | |
| 3500 | 24,0 | 6,2 | 0,3 | 244 | 10,2 | |
| 4000 | 29,2 | 8,7 | 0,3 | 212 | 7,3 | |
| 4500 | 33,0 | 10,8 | 0,3 | 193 | 5,9 | |
| 5000 | 38,0 | 15,8 | 0,4 | 152 | 4,0 | |
| 5300 | 42,0 | 20,6 | 0,5 | 129 | 3,1 | 1 |

FUEL CAPACITY: 63

Propeller Mercury Enertia Eco 16x19

| ACCELERATION | TIME (s) |
|---------------|----------|
| 0 to 25 knots | 7 |

| | KNOTS |
|-----------|-------|
| Top Speed | 43 |





The SeaWell 240CC has a spacious deck allowing for 360° passage around the vessel and various storage compartments, a head measuring 5′ 7", an unparalleled

standard equipment list, perfect hydrodynamic lines, and impeccable finishing, as with every SeaWell.









































STANDARD FEATURES

STORAGE

- Center Console with a molded finish inside the bathroom, acrylic windshield, footrest, storage compartment, acrylic bathroom door with stainless steel lock (internal and external), cabinet with acrylic door and lock, two maintenance access doors
- Anchor locker with lid, stainless steel shock absorber and launcher, 6-inch pulleys and cleat
- U-shaped sofa in the bow with three self-draining compartments
- Holder for circular buov
- 2 cup holders, one at the stern seat and one at the helm panel
- Storage compartment on the portside edge
- Rod holder compartment on the starboard side
- Self-draining cooler under the seat in front of the central console
- Floor hatch for access to the fuel tank cap and fuel pickup
- Stern seat with two compartments
- Stern livewell
- Stern bilge for maintenance
- Built-in compartment with acrylic door and lock for battery switch installation
- Fuel tank compartment with anti-explosion system
- Acrylic stern door with stainless steel lock

HYDRAULICS

- Stern shower with cover
- Self-draining deck with runoff channels and two 1 ½-inch stern drains
- Self-draining stern seat compartments
- Pressurized pump connections with quick coupling and rigid hose
- Freshwater system
- •Three bilge pumps: two at 1500 GPH and one at 1100 GPH, with automatic operation
- 200L plastic fuel tank with fuel pickup and cap
- 50L plastic water tank with water pickup and cap
- Seven stainless steel drains (4 in the bow compartment, 2 in the stern compartment, and 1 in the livewell)
- •Two anti-backflow water outlets in the stern tray with Rieti siphon neck
- •Two stainless steel drain plugs (1 on the hull and 1 in the fuel tank compartment)

HARDWARE

- Stainless steel steering wheel
- Water filler cap
- Fuel filler cap
- One elliptical porthole
- Six 6" cleats on the edge
- 6" cleat in the anchor locker
- Stainless steel anchor launcher with pulley
- Stainless steel stern ladder
- •Three stainless steel shock absorbers (1 for the anchor locker lid and 2 for the stern seat lid)
- Four built-in rod holders distributed along the stern edges
- •Three vents (1 for the water tank and 2 for the fuel tank)
- Five 1" side drains and two 1 1/2" side drains
- •Two stainless steel U-bolts (1 of 1/2" and 1 of 3/8")
- Stainless steel cover for the anchor locker water drain
- "L" plate for the stern tray
- One stainless steel stern handrail
- •Two stainless steel handrails on the central console
- Stainless steel pilot seat frame
- Stainless steel stern seat backrest

UPHOLSTERY

- Stern bench with upholstered seat and backrest
- Helm seat with upholstered seat and backrest
- Upholstered side backrest from stern to bow
- Fully upholstered U-shaped bow sofa seat
- Upholstered seat and backrest on the bench in front of the central console

ELECTRICAL AND ACCESSORIES

- Compass
- Horn
- Hydraulic trim tabs
- Sacrificial anode
- Battery switch
- •Tinned wiring
- Circuit breaker
- Overhead light with switch in the bathroom
- Seven courtesy lights

- Port/starboard navigation light
- Stern light
- Anchor light
- Switch panel with ten functions
- Fuse box
- USB outlet on the control panel
- Moura Boat battery



SEAWELL 240CC

BUILD **YOUR** SEAWELL

Choose your Colors, Engine, Navigation System and take a peek at our upgrades to elevate your experience on the water to a whole new level. Fiberglass Hardtop w/ 04 Rod Holder

Leaning Post w/ 04 Rod Holders

Spreader Lights

Saltwater Washdown

2 Stainless-Steel Cup Holders

Stainless-Steel Steering Wheel

Livewell (19 gal)

Electric Toilet

Fresh Water Washdown System

2 Rule Bilge Pump 1500 gph

Carrying cover

12v Batteries System

64 Gallon Fuel Tank

16 Gallon Water Tank

Lines & Fenders

USCG Essential Safety Kit



BASE PRICE:

\$69,950







BUILD YOUR SEAWELL

ENGINE OPTIONS

Top-tier boats demand top-tier engines.

That's why we've curated the finest selection for you to choose from, ensuring your vessel operates at its peak potential.

\$32,500 Mercury® 150hp FourStroke

\$35,500 Mercury® 175hp DTS & Vessel View Screen

\$39,950 Mercury® 200hp V6 DTS & Vessel View Screen

\$42,500 Mercury® 225hp V6 DTS & Vessel View Screen

\$49,950 Mercury® 250hp V8 DTS & Vessel View Screen

\$55,000 Mercury® 300hp V8 DTS & Vessel View Screen







BUILD YOUR SEAWELL

NAVIGATION OPTIONS

Trust your navigation system as your second set of eyes on the water. Explore our premium selection tailored for cruising, fishing, or leisurely outings. Safety is our priority, ensuring you have peace of mind every time you're out there.

\$3,450 GPS SIMRAD® Go7 (7")

\$4,550 GPS SIMRAD® Go9 (9")

\$7,350 GPS SIMRAD® NSS 10" EVO4 (10")

\$7,500 GPS SIMRAD® NSS12 (12")

\$8,345 GPS SIMRAD® NSX15 Ultrawide (15")

\$8,450 GPS SIMRAD® NSS16 (16")

\$5,500 GPS GARMIN® 9"

\$9,250 GPS GARMIN® 12"

\$6,750 SIMRAD® Radar HALO20+

\$1,295 SIMRAD® VHF Radio W/ Antenna



BUILD YOUR SEAWELL

UPGRADES


OPTIONALS

| \$3,500 | Lenco/Bennet Trim Tabs |
|---------|--|
| \$4,250 | Windlass Italwinch 700W w/ Anchor Kit |
| \$3,950 | Battery Charger System w/ Shore Power System |
| \$950 | Marine Light Bar |
| \$1,750 | Underwater Lights (2) |
| \$3,950 | Set Of Seat Covers |
| \$4,500 | Snap-On Canvas Boat Cover |
| \$3,950 | Side Door / Dive Door |
| \$9,500 | BowThrusters |
| \$4,500 | EVA Flooring |
| | |

AUDIO SYSTEM

| \$4,550 | FUSION® Marine Stereo, Amplifier & 4 Marine Speakers |
|---------|---|
| | FUSION® Marine Stereo, Amplifier & 6 Marine Speakers |
| \$5,950 | FUSION® Marine Stereo, Amplifier & 8 Marine Speakers |
| \$7,500 | JL AUDIO® KIT 1 - Media Master + 6 Speakers + AMP |
| \$9,950 | JL AUDIO® KIT 2 - Media Master + 8 Speakers + AMP + Subwoofer |





GET IN TOUCH

to visit us or learn about all the customization options available.



www.seawellboats.com



sales@seawellboats.com



+1 (305) 452-0002



+1 (954) 355-9204



1915 SW 21st Ave, Fort Lauderdale, FL 33312, United States

